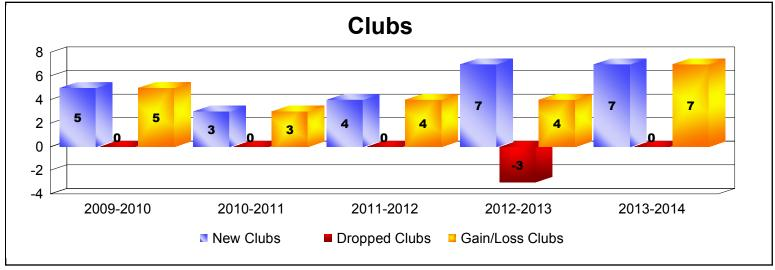
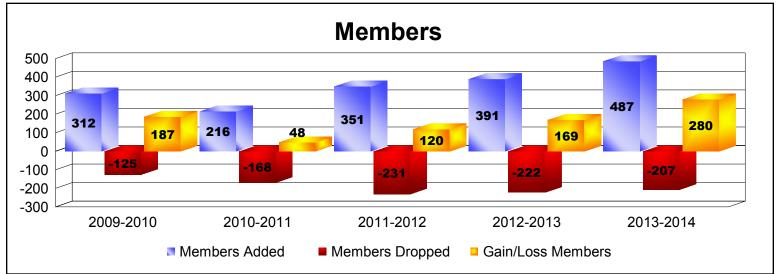
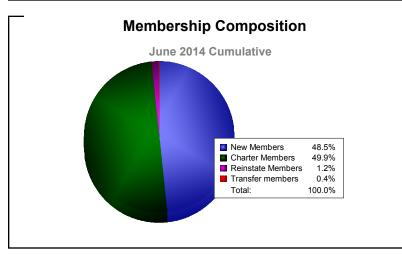
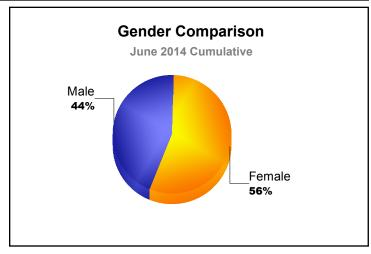
District 307B2 As of June 2014 Cumulative

Year	New Clubs	Dropped Clubs	Gain/ Loss Clubs	New Members	Charter Members	Reinstate Members	Transfer Members	Total Member Added	Total Members Dropped	Gain/ Loss Members
2009-2010	5	0	5	166	113	24	9	312	-125	187
2010-2011	3	0	3	119	69	27	1	216	-168	48
2011-2012	4	0	4	213	105	27	6	351	-231	120
2012-2013	7	-3	4	190	188	7	6	391	-222	169
2013-2014	7	0	7	236	243	6	2	487	-207	280
Average	5	-1	5	185	144	18	5	351	-191	161









MBR0065 Page 1 of 1 9/2/2014 12:31:35PM